



THE MARK OF EXCELLENCE



For more information, use your smartphone's QR reader to find out more about the Exiss lineup.

1 (877) 553-9477 | 900 E. Trail Blvd. | El Reno, OK 73036 | www.exiss.com | sales@exiss.com

In keeping with its policy of continuous improvement, Exiss reserves the right to make specification changes at any time without notice or obligation. All dimensions listed in this brochure are approximate. Illustrations may include optional equipment.

© 2011 Exiss | Version 11.9





# A GREAT SOLUTION

The Escape Series from Exiss is a great solution to the most basic desire of horse owners an escape to freedom. Whether it be in solitude on a ranch, with friends on a trail, or in the midst of competition, a horse provides an escape from life's hassles, and offers a freedom to be yourself. That's why we built the new Escape Series, a stunning collection of horse trailers with living quarters. Each model not only provides an escape to freedom, but also an escape from the worries of travel. So when you're ready to escape the hassles of life and the worries of travel, the Escape Series is a great way to get you there.









### **TRAILER FEATURES**

and the state of the second states when the

#### **CONSTRUCTION FEATURES**

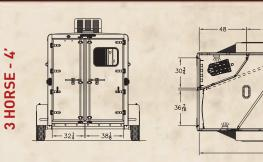
CALADAMAN

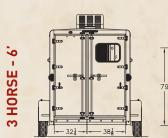
- Available in 2H, 3H and 4H configurations
- 7' inside height 6'8" outside width
- All-aluminum construction w/ single piece aluminum roof
- Interlocking extruded plank flooring w/ 2" x 4" I-beams
- Rubber torsion axles w/ electric brakes
- Five 16" 6 hole steel wheels w/ 10 ply radial tires
- Single leg landing gear with hydraulic jack
- .040 white aluminum sheets on nose, sides
- Extruded aluminum slat outside of horse area
- LED brake and running lights
- Walk-thru door from living quarters to horse area
- One outside tie ring per horse
- Camper door w/ 18" x 24" sliding window and screen door
- Fold-up step under camper door
- One 18" x 24" and 19" x 26" (kickout) window on gooseneck
- Spare tire w/ exterior mount

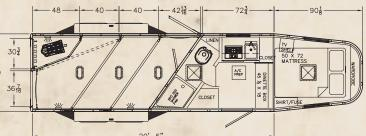
#### HORSE AREA FEATURES

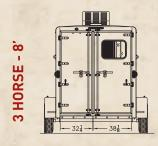
- Horse area walls lined and insulated w/ white aluminum
- Rubber installed 48" high w/ kick plate behind
- One inside tie ring per horse
- Lifetime rubber floor mat in horse area
- Streetside drop feed windows w/ drop down bars
- Curbside 18" x 24" windows w/ bars and screen
- Slant stall dividers w/ (patented) slam latch
- Side access door w/ 18" x 24" window w/ bars (3H & 4H)
- One pop-up two-way aluminum roof vent per stall
- 45/55 rear doors w/ 18" x 24" window on load door
- Cam locks and locking keyed hasps on rear doors
- One interior light per divider in horse area
- Fold-up rear tack (lined one side) w/ interior light
- Removable saddle rack, halter hooks and brush tray

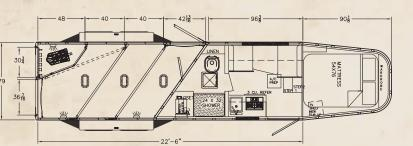
## SPECIFICATIONS

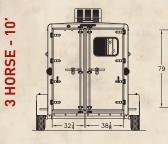


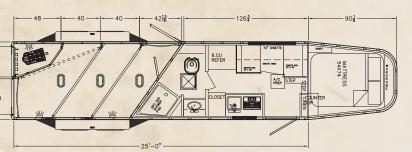








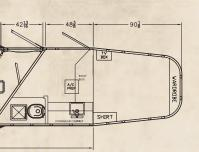





Trailer Model	Belly Length	Interior Height	Outside Width	Interior Length	Horse Stalls	Model Style	GVWR	Empty Weight	Wheel Size	Tire Specs	Axle Size
6204 LQ	15'2"	7'	6'8"	4'	2	GN	7,700	TBD	16" 6 hole	Radial	(2) 3,500
6304 LQ	18'6"	7'	6'8"	4'	3	GN	9,995	TBD	16" 6 hole	Radial	(2) 5,200
6404 LQ	21'10"	7'	6'8"	4'	4	GN	10,400	TBD	16" 6 hole	Radial	(2) 5,200
6206 LQ	17'2"	7'	6'8"	6'	2	GN	10,400	TBD	16" 6 hole	Radial	(2) 5,2 <mark>00</mark>
6306 LQ	20'6"	7'	6'8"	6'	3	GN	10,400	4,160	16" 6 hole	Radial	(2) 5,200
6406 LQ	23'10"	7'	6'8"	6.	4	GN	10,400	4,660	16" 6 hole	Radial	(2) 5,200
6208 LQ	19'2"	7'	6'8"	8'	3	GN	12,500	TBD	16" 6 hole	Radial	(2) 5,200
6308 LQ	22'6"	7'	6'8"	8'	3	GN	12,500	4,360	16" 6 hole	Radial	(2) 5,200
6408 LQ	25'10"	7'	6'8"	8'	4	GN	12,500	4,880	16" 6 hole	Radial	(2) 6,000
6310 LQ	24'6"	7'	6'8"	10'6"	3	GN	12,500	4,560	16" 6 hole	Radial	(2) 5,200
6410 LQ	27'10"	7'	6'8"	10'6"	4	GN	12,500	5,100	16" 6 hole	Radial	(2) 6,000

WE STAND BEHIND OUR TRAILERS! To demonstrate our confidence in our trailers, we've increased our warranty coverage! Now, all new 2012 Exiss living quarters trailers come standard with a fully transferrable, eight-year limited warranty.















## **INTERIOR FEATURES**

#### SIERRA INTERIOR FEATURES

- Available with 4', 6', 8' or 10' shortwall
- Paneled & insulated walls and ceiling
- Double bulb incandescent ceiling lights
- Residential grade linoleum floor
- Lighted grab handle and porch light
- Decorative window surrounds
- Window valances (leather touch)
- Metal blinds on all windows
- Carpeted bedroom w/ mattress, TV shelf and hanging shirt closet
- Clothes closet at front of gooseneck
- Laminate counter tops
- Flat panel cabinet doors w/ vinyl wrapped cabinet faces
- 2-way, 3 cubic foot refrigerator
- Smoke detector, LP sensor and fire extinguisher
- 13,500 BTU air conditioner
- AM/FM/CD stereo w/ external speakers
- Two burner stove w/ lid
- Lighted vented range hood w/ fan
- Single stainless steel kitchen sink
- Overhead cabinet w/ microwave

- One sofa sleeper w/ removable table (8' and 10' models)
- Cabinet above dinette
- Hollow core privacy bathroom door
- Stainless steel bathroom sink w/ mirrored medicine cabinet
- Hanging closet w/ clothes rod
- Thetford foot flush toilet
- White shower w/ frosted glass door
- Manual crank bathroom roof vent
- Black western star door pulls
- Chrome colored towel fixtures
- Black, gray and fresh water tank
- 12 volt pressure water system
- Systems monitor (black/gray/fresh)
- 6 gallon manual light water heater
- 16.000 BTU ducted furnace
- Non powered crank-up vent at A/C
- RV/Marine battery in plastic box
- Dual LP tanks w/ regulator
- 110 volt exterior receptacle
- 110 volt to 12 volt 55 amp converter
  - 25 ft removable marine shore cord













		<b>8</b> 13,5
-4		
Ð	2	
100		7

Base Model	Shortwall	Fridge Size	Shower Size	Bathroom Sink	Seating Area Dimensions	Linen Closet	Hanging Closet	Entry Door Layout	A/C Unit Size	Ducted Furnace
6204, 6304 & 6404	4'	3 cu.	24" x 32"	N/A	N/A	N/A	N/A	Streetside	13,500 BTU	16,000 BTU
6206, 6306 & 6406	6'	3 cu.	24" x 32"	N/A	45" dinette box	Standard	Standard	Curbside	13,500 BTU	16,000 BTU
6208, 6308 & 6408	8'	3 cu.	24" x 32"	N/A	72" sofa	Standard	Standard	Curbside	13,500 BTU	16,000 BTU
6310 & 6410	10'	6 cu.	24" x 32"	Standard	72" sofa	Standard	Standard	Curbside	13,500 BTU	16,000 BTU

### **BUY YOUR TRAILER WITH CONFIDENCE**

When making an investment in a new aluminum trailer, it's nice to know that your trailer is independently certified. You'll be pleased to know that Exiss is a proud member of the National Association of Trailer Manufacturers (NATM), and every trailer that Exiss builds meets or exceeds the requirements set forth by the NATM. The interior that we install is built by Sierra Interiors and is indepently certified by T.R. Arnold, showing that our interiors adhere to the highest industry standard.

### **KEY FEATURES**

- 1 Carpeted bunk area with TV shelf, twin mattress, storage cabinets and reading lights
- **2** Fold-out, faux leather sofa / bed with matching portable kitchen table (available on 8' and 10' models)
- **3** Two burner stove with lid and lighted vented range hood above

- 6 Stainless steel kitchen sink





- **4** Stand-alone toilet in bathroom (with privacy door and separate shower)
- **5** Bathroom sink and vanity area with mirrored door and storage behind (sink is standard in 10' models only)
- 7 3 cu. ft. refrigerator standard (6 cu ft refrigerator in 10' models)
  - ,500 BTU air conditioner









